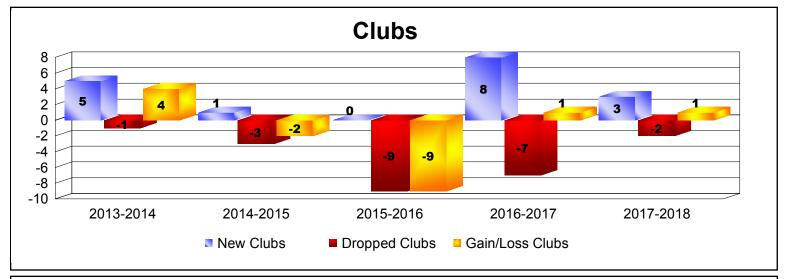
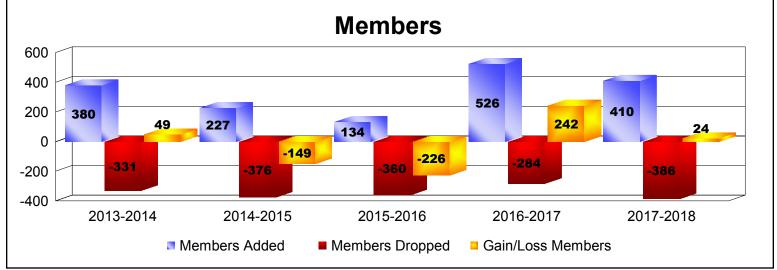
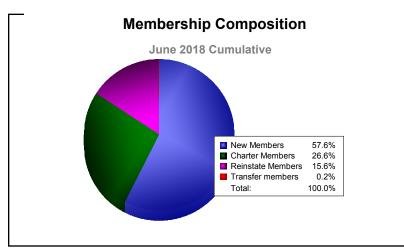
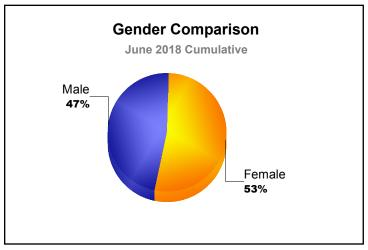
District 301 B1 As of June 2018 Cumulative

Year	New Clubs	Dropped Clubs	Gain/ Loss Clubs	New Members	Charter Members	Reinstate Members	Transfer Members	Total Member Added	Total Members Dropped	Gain/ Loss Members
2013-2014	5	-1	4	200	151	28	1	380	-331	49
2014-2015	1	-3	-2	166	37	3	21	227	-376	-149
2015-2016	0	-9	-9	99	16	18	1	134	-360	-226
2016-2017	8	-7	1	335	182	8	1	526	-284	242
2017-2018	3	-2	1	236	109	64	1	410	-386	24
Average	3	-4	-1	207	99	24	5	335	-347	-12









MBR0065 Page 1 of 1 8/27/2018 9:24:37AM